


THE PERFECT POUR

The Perfect Pouring Experience begins when a customer takes their first glance at the bar. The draught beer tower acts as a focal point and sets the stage for the patrons drinking experience. A high quality draught beer tower acts as a marketing tool to help drive profitable draught beer sales and induce customers to try out the products on tap. With so many different options and configurations let CBS help you select the right tower for your bar or restaurant to assist in the best guest experience!



SEXY



LUCKY

This swirling draught tower adds a glamorous appeal to any bar or restaurant.







SHIELD

The ultimate branding solution. These towers are equipped with customizable LED illuminated medallions which provides point of dispense graphics to show off the many brands you have available on tap!





MONGOOSE

The European produced Mongoose is a top selling tower that is available in 1, 2, 3, and 4 tap configurations; with or without branded medallions. The Mongoose's snake-like design is sure to grab the attention of anyone entering your establishment.







This classic, elegantly styled tower marries gold or chrome finish with a colored ceramic ring. Choose the color combination that fits best with your décor.







European quality and style, the Panther is a one piece classic shape that will attract attention to the brands it is dispensing.





MONACO

This premium tower provides exceptional performance and unique, eye-catching style to your space. This compact design is engineered to stand out in any setting.





IDEA

These simple but elegant towers capture the essence of modern design. They are perfect if you're looking for a small but elegant tower to dispense high quality product.







BRIGITTE

This tower is a great example of classic elegance combined with brand customization. The tower draws attention to the premium brands available on tap as well as the quality of the dispense system.





LANTERN

This tower is a unique and innovative way to efficiently dispense beer, wine, cider or all three through the wall! The design acts as a space saver and draws customers' attention to draught offerings for any bar or restaurant!







MUSHROOM

This versatile tower has a unique round shape that adds both style and function to your draught beer dispensing.

Taps	4	5	6			
Drip Trays	14"	19"	24" Cutout			
Cooling	Glycol and Air					
Tap Style	American, European					











MINI MUSHROOM

This tower allows you to effortlessly and stylishly dispense your draught on tap. Add some character to your bar today!



	Taps	3	4	5				
,	Drip Trays	14" x 8" Cutout						
	Cooling	Glycol and Air						
	Tap Style	American, European						
	Options	Lit Medallions						









APOLLO

This sharp clean design is perfect for driving attention to specialty beverages.



SUPER SEXY


These sharp, opulent european style towers are perfect if you're looking for a design that will catch the eye of any customer.





FAUCETS





DRIP TRAYS



5-3/8" Wide

WITHGLASSRINSER



7" or 8" Wide

WITH DRAIN



5-3/8" or 7-11" Wide

PLATFORM

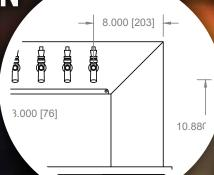


15-3/4" or 19-11/16" Wide

CUSTOM DESIGN



DESIGN





DEVELOP

DELIVER

You Dream it, We'll Build it!

Our experienced team of talented craftsmen are ready to work with you through our 4D process to make the vision of how you want your tower to look into a reality.

We'll take your vision for your tower and drip tray from Dream to Delivery. Our custom solutions department will work side by side with you throughout the Design & Develop stages to ultimately Deliver a uniquely crafted tower that exceeds your expectations. Our reputation for creating custom dispensing solutions is well established and we keep you - our customer, at the heart of everything we do. We will deliver your vision on time and within budget.



CUSTOM TOWERS

High quality towers are meant to show off your brand and product offering the way you envision it. Custom towers are a great option for themed restaurants and bars and there really are no limits when it comes to tower design options.

Creativity + Quality = the optimal customer experience.










PROCESS













C01015



American

C01015



DOUBLE PEDESTAL

These heavy duty commercial draught beer towers are high quality and long lasting. Dispense beer as it was intended to taste!

C01015







4" T-TOWER

These towers are a classic go-to for a large variety of beer offered on tap. They are constructed from premium quality stainless steel and engineered to stand the test of time.

Taps	4	5	6	8	CHILL-MAX
Drip Trays	12"	15"	20"	24"	MADE WITZ
Cooling	Glycol	and Air			MADE 1 304
Tap Style	Americ	an, Europ	oean		ASSEMBLED A CANADA SS
		_			







3" T-TOWER

Taps	3	4	5	6	See CHILL-MAX ™
Тарз	J	7	3	Ü	CHILL WAX
Drip Trays	12"	12"	15"	20"	MADE W/Z
Cooling	Glycol	and Air			MADE 12 USP 304
Tap Style	Americ	an, Euro	pean		ASSEMBLED IN CANADA
BSS	P	PVD	Colo	15	
			C010	15	

MODULAR SS TUBE TOWERS

This line of towers offers the ultimate flexibility with a small footprint. The Modular line can be connected and customized to fit any dispensing need. Suspend from the ceiling, mount on the wall, anything your imagination can come up with, the Modular line can handle. Built with commercial grade stainless steel, polished to a brilliant shine, these towers are built to last and look great!



BRIDGE

Taps	6 8		10	12		
Drip Trays	20"	24"	30"	36"		
Cooling	Glycol and Air					
Tap Style	American					







RAIL

Taps	6 8		10	12			
Drip Trays	20" 24" 30" 36"						
Cooling	Glycol and Alr						
Tap Style	American						







ALBATROSS

Taps	4	6	8	10			
Drip Trays	2 x 12"		2 x 16"	2 x 20"			
Cooling	Glyco	Glycol and Air					
Tap Style	American						
Options	Lit Medallions						
_							







LIONS GATE 3P

Taps	12	16	20	24			
Drip Trays	2 x 24"	2 x 36"	4 x 20"	2 x 51"			
Cooling	Glycol and Air						
Tap Style	American						
Options	Lit Medallions						







KRONOS

These towers are modern, state-of-the art beverage dispensing solutions. The shine of the stainless steel catches the eye and the simple design draws attention to the beverage being served.





KRONOS(GR)

Like the standard Kronos tower above, this tower is designed to display a clean appearance so the customer can focus on the beverage being dispensed. This is a complete tower, equipped with a high quality drip tray with a glass rinser so the beverage can taste as intended.







UNDERBAR CABINET

The premium version of a standard underbar cabinet, this tower is crafted to be long lasting and durable. All parts are integrated into one high-performing system. Easily remove the front panel for access to the system components.



SPACE MIZER

This dispenser is designed to minimize the space taken up for the beverage dispensing unit while maximizing the quality of the product being dispensed.







LEGEND















Custom Colors



Ice




BRAND YOUR WAY

Want to stand out from the rest? Our in-house print capabilities can help you stand out from the pack! Let CBS add your brand, design and logo to almost any tower!



23





10 - 3350 RIDGEWAY DRIVE MISSISSAUGA, ON, CANADA L5L 5Z9

PHONE: 905-569-7707 TOLL FREE: 1-888-303-7707

FAX: 905-569-6585 E-MAIL: sales@cdnbev.com 108A - 17533 64TH AVE. SURREY, BC, CANADA V3S 1Y8 PHONE: 604-575-4771 TOLL FREE: 1-866-360-2205 FAX: 604-575-4772 E-MAIL: sales@cdnbev.com 600 MAIN ST.
TONAWANDA, NY, USA
14150
PHONE: 905-569-7707
TOLL FREE: 1-888-303-7707
FAX: 905-569-6585
E-MAIL: sales@cdnbev.com

1124 FIR AVENUE BLAINE WA 98230 PHONE: 604-575-4771 TOLL FREE: 1-866-360-2205 FAX: 604-575-4772 E-MAIL: sales@cdnbev.com